# Mount Laurel Schools Proposed Budget 2023-2024





Superintendent, Dr. George J. Rafferty School Business Administrator, Robert F. Wachter Jr. April 25, 2023

## Some Quick Facts:

Enrollment: 4,267

Free or reduced-price lunch: 13.94%

(473 Free Lunch, 122 Reduced Price)

Special Education: 15.42% (658 Students)

Oldest school built in 1954

Newest school opened in 2001

Maintain total of 669,928 square-feet of space

468 certified staff members

347 support staff members

## PTO & Public Ed Fund Support

- After-School Clubs & Extracurricular Activities
- Field Trips
- Teacher Mini-Grants for Innovative Projects
- Assemblies & Ongoing School Support
- Family Events and Activities
- Staff Recognition
- Technology Improvements



## Included in Proposed Budget

## Curriculum

#### **Supplies and Materials**

- ✓ Classroom Materials and Resources
- ✓ Digital Instructional Materials
- ✓ Digital Books & Materials
- ✓ Classroom Libraries (Grades K-4)
- ✓ Units of Study in Reading (Grades K-4)
- ✓ STEM Materials and Supplies
- ✓ Math Program Resources
- ✓ World Language Resources

#### **Professional Development:**

- ✓ Problem Based Teaching and Learning
- ✓ Mathematics
- ✓ Inclusive Education Rowan University Partnership
- ✓ Responsive Classroom (K-8)
- ✓ Teachers College Reading and Writing Project (Grades K-8)
- ✓ Professional Development on Inclusive and Equitable Practices



## Included in Proposed Budget

#### **Curriculum Writing**

- ✓ World Language (K-8)
- ✓ School Counseling (K-8)
- ✓ English Language Arts (K-8)
- ✓ Visual and Performing Arts & Dance
- ✓ Health and Physical Education
- ✓ Science (6-8) and STEM (K-8)

#### Preschool Education

> Expansion of the Full Day 3yr. And 4yr. programs

#### **Technology**

- ✓ Student Chrome Book Replacements
- ✓ Comcast Internet and WAN
- ✓ Go Guardian for Chromebooks
- ✓ PowerSchool, Online Student Registration & Data Warehouse
- ✓ Remote Management and Anti-Virus/Cyber Security Trainings
- ✓ Teacher Laptop Replacements
- ✓ Interactive TV's & Projector Replacement and Installation



## Capital Improvements In Budget

- ✓ Springville Hallway Tile Replacement
- ✓ Carpet Replacement with Tile at Hartford/Springville
- ✓ Tile Replacement at Harrington C-Wing
- ✓ Carpet Replacement at Hartford and Harrington Libraries
- ✓ Painting at all Schools
- √ Water Fountain Replacement
- ✓ Larchmont Library Shelving Phase III
- ✓ All Purpose/Gym's Duct Work cleaning
- ✓ Hartford Main Office Upgrades
- ✓ District Security Glass Phase III
- ✓ Larchmont & HMS Faculty Room Upgrades
- ✓ Hartford Main Office Upgrades
- ✓ Hillside Closet/Coat Room Door Replacement
- ✓ Refinish Gym Floors

## **Transportation**

- Three Replacement Buses: Two 54-passenger buses; One 24-passenger bus
- ✓ Ten Live GPS/ Camera System Units
- Routing Software System Upgrade

## Additional Staffing In 2023-2024 Budget

### Please Note:

The 2023-2024 budget sustains the fifth year of our Full-Day Kindergarten Program in all six elementary schools, based upon projected enrollment increases and the second year of Full Day Preschool.

- Increasing Student Enrollment
- Elementary World Language
- Special Education Supports & Services

## Revenue History

State /	Aid (	Genera	I Fund):
---------	-------	--------	----------

CT 911. FA THE PHILTER WEST GIVEN WEST GI	
2009/10	5,809,040
2010/11	2,839,448
2011/12	4,028,712
2012/13	4,265,312
2013/14	4,265,312
2014/15	4,342,882
2015/16	4,342,882
2016/17	4,433,463
2017/18	4,512,427
2018/19	4,836,580
2019/20	5,021,935
2020/21	5,143,408
2021/22	5,674,157
2022/23	6,482,340
2023-2024	7,364,000

Federal Aid: Budgeted 75% of IDEA and NCLB Fiscal Year 2023 allocations

# Revenue History

#### **Debt Service Aid:**

2015/16	732,392
2016/17	732,635
2017/18	728,912
2018/19	727,023
2019/20	1,165,533
2020/21	964,598
2021/22	978,421
2022/23	976,741
2023-2024	974,686

#### Assessment for SDA:

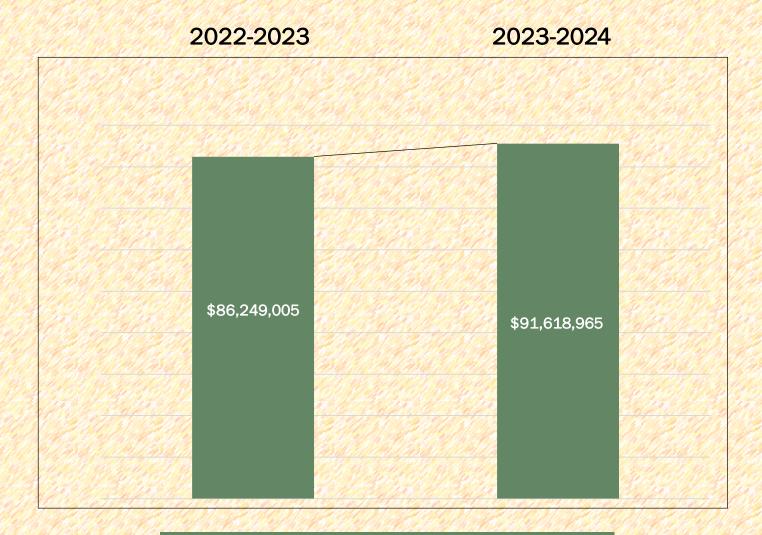
2016/17	(83,924)
2017/18	(83,924)
2018/19	(83,924)
2019/20	(83,924)
2020/21	(83,924)
2021/22	(83,924)
2022/23	(83,924)
2023-2024	(83,924)

## **Historical Tax Levy Data**

## Seven-Year Rate of Tax Levy Increase:

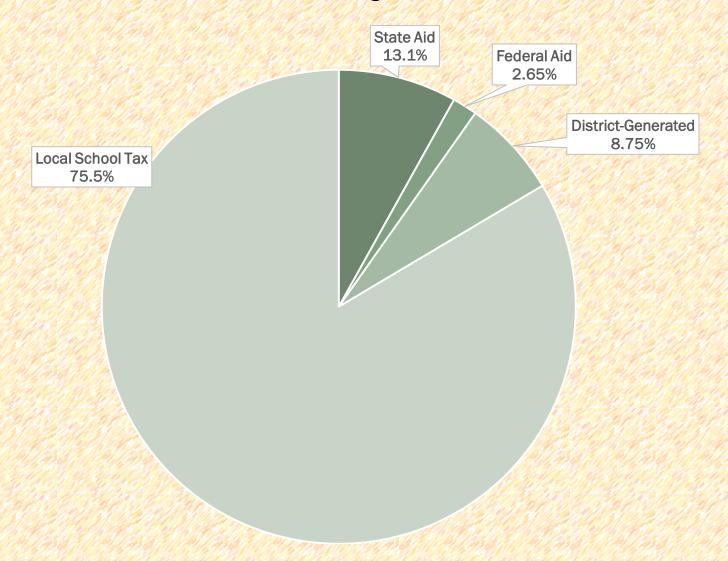
2016 - 2017	2.00%
2017 - 2018	2.00%
2018 - 2019	2.78%
2019 - 2020	2.24%
2020 -2021	2.85%
2021 -2022	1.86%
2022 - 2023	1.88%
Proposed for 2023-2024	2.00%
Proposed for 2023-2024	2.00%

# **Budget Comparison: Total Budget**

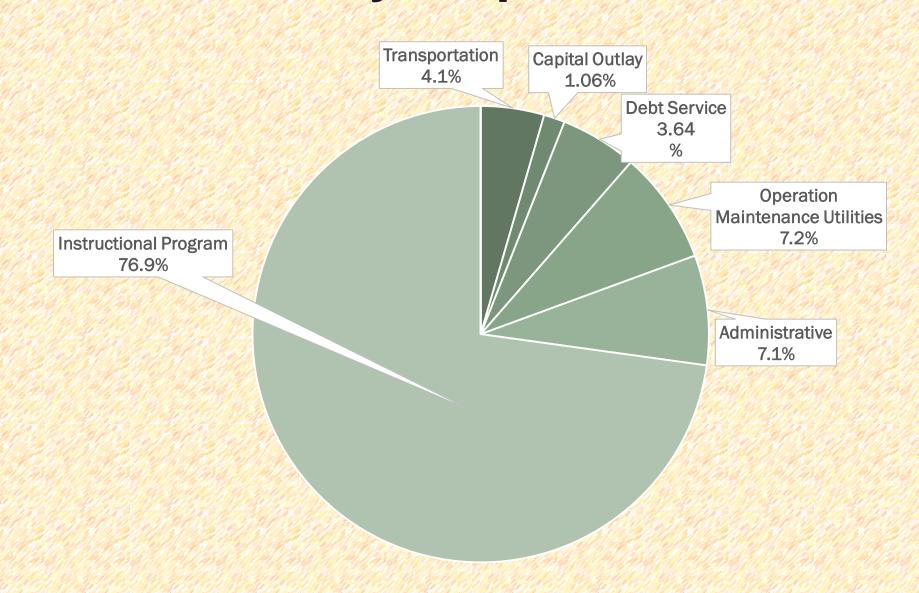


Budget Growth - \$5,369,960 or 6.23%

# Where The Money Comes From



# **How The Money Is Spent**



## **Cost-Saving Measures**

- ✓ School Health Insurance Fund 69 Districts rate increase (8.7%) this year
- Burlington County Joint Insurance Program Fund with 41 other districts.
- Burlington County Co-Op for the purchase of fuel, heating oil and rock salt.
- NJ ACT Program for phone service.
- NJ ACES Program for electric & natural gas, estimated savings 17% (Projected savings \$211,603 over two years 12/1/20 to 11/30/22)
- Federal Universal Service Program (E-Rate) for savings of \$72,409
- Educational Data Services Co-op for supplies saved \$261,928 in 2022-23
- Five-year savings of \$1,157,102 for Ed Data!

## **Cost-Saving Measures**

- Interior Lighting/HVAC Savings moving forward \$194,000
- Exterior Lighting retrofit to save energy, reduce carbon footprint, expected to save \$20,112 annually
- ✓ Telecommunications upgrade voice over IP saving \$2,000 per month.
- Solar projects at all Eight Schools:
  - Mount Laurel Schools has a total of 1,356kW of Direct Current Solar Electric spread out over eight schools.
  - All eight systems combined produce approximately 1,899,098 kWH a year. That's equal to the amount of energy used by 224 average-sized households.
  - The amount of Green House Gas (CO2) saved/offset by our solar systems is equal to 293 passenger cars driven for an entire year.
  - The district saves approximately \$220,000 a year on its electric bills for those eight schools, or 31-percent of the cost of their combined usage.
  - In addition, the district will receive over \$125,000 this year in Solar Renewable Energy Credits (SREC's).

# Appropriations

	2022-2023	2023-2024
General	77,829,598	81,410,488
Special	4,976,932	6,852,877
Debt Service	3,442,475	3,355,600
Total	86,249,005	91,618,965
Difference	\$5,369,960	6.23% increase

## 2023-24 Proposed Tax Levy Calculation

	2022-23 Tax Levy	2023-24 Proposed Tax Levy	
General Fund	65,913,824	67,232,100	
Debt Service Fund	1,950,056	1,980,296	
Total Tax Levy	67,863,880	69,212,396	

2022-2023

\$238,200 (Average Home)

x .01165 (Local School Tax Rate)

\$2,775.03

2023-2024

\$ 238,200 (Average Home)

x .01188 (Local School Tax Rate)

\$2,829.181

Based on the average home in Mount Laurel, assessed at \$238,200, the increase for local school taxes next year would be \$54.78 (or 1.97 %).

## Comparative Spending Guide

Indicator	Mount Laurel 2023-24	Comparable Districts (K-8 with 751+)	State Average 2021-2022
Total cost per pupil	\$17,502	\$19,060	\$18,208
Total administrative cost	\$1,523	\$ 1,936	\$ 1,924
Admin. salary & benefits	\$1,227	\$ 1,555	\$ 1,525

- ✓ The NJ DOE's Administrative Spending Threshold for our region is \$2,434 per pupil.
- ✓ We are \$3,878,988 million below the regional limit in Total Administrative Costs
- ✓ Our Transportation Efficiency Rating is 2.053% as compared to the 1.20% state baseline.

Source: NJ Department of Education Taxpayers' Guide to Education Spending, April 2022

## This Year's Budget Process

- Board Finance Committee November to March
- Tentative Budget Presentation & Board Vote 3/14/23
- Submission to NJDOE County Office for review & approval
- Advertise budget in newspaper 4/17/23
- Public Hearing & Final Board Vote 4/25/23
- Certification & Submission to NJDOE
- User-friendly budget posted online
- Budget effective July 1, 2023 June 30, 2024



## Stay In Touch With The Latest News

## www.mtlaurelschools.org









## Mount Laurel Board of Education

Danielle Stuffo, President

Melissa DeClementi, Vice President

Susan Fortuna Roger Gibson

Curtis Green John Laskin

Susan Lovato Michael Magee

Jonathan Paradise



## Administration

Dr. George J. Rafferty

Superintendent of Schools

Mridula Bajaj

Assistant Superintendent of Curriculum & Instruction

Robert F. Wachter Jr.

School Business Administrator

Dr. Diane Willard

Director of Child Study Team

Aja Thomas

Director of Human Resources